Lecture 16 Deep Neural Generative Models CMSC 35246: Deep Learning

Shubhendu Trivedi & Risi Kondor

University of Chicago

May 22, 2017



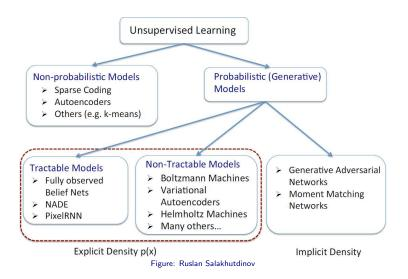
Lecture 16 Deep Neural Generative Models

Approach so far:

- We have considered simple models and then constructed their deep, non-linear variants
- Example: PCA (and Linear Autoencoder) to Nonlinear-PCA (Non-linear (deep?) autoencoders)
- Example: Sparse Coding (Sparse Autoencoder with linear decoding) to Deep Sparse Autoencoders
- All the models we have considered so far are completely deterministic
- The encoder and decoders have no stochasticity
- We don't construct a probabilistic model of the data
- Can't sample from the model

< 行 →

Representations







• To motivate Deep Neural Generative models, like before, let's seek inspiration from simple linear models first

Linear Factor Model

- We want to build a probabilistic model of the input $ilde{P}(\mathbf{x})$
- $\bullet\,$ Like before, we are interested in latent factors ${\bf h}$ that explain ${\bf x}$
- We then care about the marginal:

$$\tilde{P}(\mathbf{x}) = \mathbb{E}_{\mathbf{h}} \tilde{P}(\mathbf{x}|\mathbf{h})$$

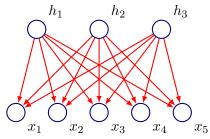
• h is a *representation* of the data

Linear Factor Model

- $\bullet\,$ The latent factors ${\bf h}$ are an $\mathit{encoding}$ of the data
- Simplest decoding model: Get x after a linear transformation of x with some noise
- Formally: Suppose we sample the latent factors from a distribution $\mathbf{h} \sim P(\mathbf{h})$
- Then: $\mathbf{x} = W\mathbf{h} + \mathbf{b} + \epsilon$

Linear Factor Model

• $P(\mathbf{h})$ is a factorial distribution



 $\mathbf{x} = W\mathbf{h} + \mathbf{b} + \boldsymbol{\epsilon}$

< (P) >

CMSC 35246

- How do learn in such a model?
- Let's look at a simple example

Probabilistic PCA

• Suppose underlying latent factor has a Gaussian distribution

$$\mathbf{h} \sim \mathcal{N}(\mathbf{h}; 0, I)$$

 \bullet For the noise model: Assume $\epsilon \sim \mathcal{N}(0,\sigma^2 I)$

• Then:

$$P(\mathbf{x}|\mathbf{h}) = \mathcal{N}(\mathbf{x}|W\mathbf{h} + \mathbf{b}, \sigma^2 I)$$

• We care about the marginal $P(\mathbf{x})$ (predictive distribution):

$$P(\mathbf{x}) = \mathcal{N}(\mathbf{x}|\mathbf{b}, WW^T + \sigma^2 I)$$

< 行 →

Probabilistic PCA

$$P(\mathbf{x}) = \mathcal{N}(\mathbf{x}|\mathbf{b}, WW^T + \sigma^2 I)$$

- How do we learn the parameters? (EM, ML Estimation)
- Let's look at the ML Estimation:
- Let $C = WW^T + \sigma^2 I$
- We want to maximize $\ell(\theta; X) = \sum_i \log P(\mathbf{x}_i | \theta)$

Probabilistic PCA: ML Estimation

$$\ell(\theta; X) = \sum_{i} \log P(\mathbf{x}_{i}|\theta)$$

$$= -\frac{N}{2} \log |C| - \frac{1}{2} \sum_{i} (\mathbf{x}_{i} - \mathbf{b}) C^{-1} (\mathbf{x}_{i} - \mathbf{b})^{T}$$

$$= -\frac{N}{2} \log |C| - \frac{1}{2} Tr[(C^{-1} \sum_{i} \mathbf{x}_{i} - \mathbf{b})(\mathbf{x}_{i} - \mathbf{b})^{T}]$$

$$= \frac{N}{2} \log |C| - \frac{1}{2} Tr[(C^{-1}S])$$

• Now fit the parameters $\theta=W, \mathbf{b}, \sigma$ to maximize log-likelihood • Can also use EM

< A >

Factor Analysis

• Fix the latent factor prior to be the unit Gaussian as before:

 $\mathbf{h} \sim \mathcal{N}(\mathbf{h}; 0, I)$

• Noise is sampled from a Gaussian with a diagonal covariance:

$$\Psi = diag([\sigma_1^2, \sigma_2^2, \dots, \sigma_d^2])$$

• Still consider linear relationship between inputs and observed variables: Marginal $P(\mathbf{x}) \sim \mathcal{N}(\mathbf{x}; b, WW^T + \Psi)$

< 行 →

CMSC 35246

Factor Analysis

• On deriving the posterior $P(\mathbf{h}|\mathbf{x}) = \mathcal{N}(\mathbf{h}|\mu, \Lambda)$, we get:

•
$$\mu = W^T (WW^T + \Psi)^{-1} (\mathbf{x} - \mathbf{b})$$

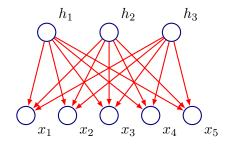
•
$$\Lambda = I - W^T (WW^T + \Psi)^{-1} W$$

- Parameters are coupled, makes ML estimation difficult
- Need to employ EM (or non-linear optimization)

More General Models

- ${\mbox{\circ}}$ Suppose $P({\mbox{\bf h}})$ can not be assumed to have a nice Gaussian form
- The decoding of the input from the latent states can be a complicated non-linear function
- Estimation and inference can get complicated!

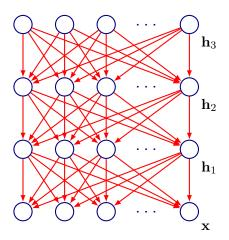
Earlier we had:



Lecture 16 Deep Neural Generative Models

Quick Review

- Generative models can be modeled as directed graphical models
- The nodes represent random variables and arcs indicate dependency
- Some of the random variables are observed, others are hidden



• Just like a feedfoward network, but with arrows reversed.

• Let $\mathbf{x} = \mathbf{h}^0$. Consider binary activations, then:

$$P(\mathbf{h}_i^k = 1 | \mathbf{h}^{k+1}) = sigm(b_i^k + \sum_j W_{i,j}^{k+1} \mathbf{h}_j^{k+1})$$

• The joint probability factorizes as:

$$P(\mathbf{x}, \mathbf{h}^1, \dots, \mathbf{h}^l) = P(\mathbf{h}^l) \Big(\prod_{k=1}^{l-1} P(\mathbf{h}^k | \mathbf{h}^{k+1}) \Big) P(\mathbf{x} | \mathbf{h}^1)$$

• Marginalization yields $P(\mathbf{x})$, intractable in practice except for very small models

< A >

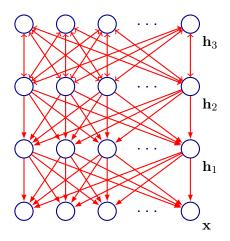
$$P(\mathbf{x}, \mathbf{h}^1, \dots, \mathbf{h}^l) = P(\mathbf{h}^l) \Big(\prod_{k=1}^{l-1} P(\mathbf{h}^k | \mathbf{h}^{k+1}) \Big) P(\mathbf{x} | \mathbf{h}^1)$$

- The top level prior is chosen as factorizable: $P(\mathbf{h}^l) = \prod_i P(\mathbf{h}^l_i)$
- A single (Bernoulli) parameter is needed for each **h**_i in case of binary units
- Deep Belief Networks are like Sigmoid Belief Networks except for the top two layers

< 行 →

- General case models are called Helmholtz Machines
- Two key references:
 - G. E. Hinton, P. Dayan, B. J. Frey, R. M. Neal: The Wake-Sleep Algorithm for Unsupervised Neural Networks, In **Science**, 1995
 - R. M. Neal: Connectionist Learning of Belief Networks, In Artificial Intelligence, 1992

Deep Belief Networks



• The top two layers now have undirected edges



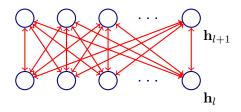
Deep Belief Networks

• The joint probability changes as:

$$P(\mathbf{x}, \mathbf{h}^1, \dots, \mathbf{h}^l) = P(\mathbf{h}^l, \mathbf{h}^{l-1}) \Big(\prod_{k=1}^{l-2} P(\mathbf{h}^k | \mathbf{h}^{k+1}) \Big) P(\mathbf{x} | \mathbf{h}^1)$$

Lecture 16 Deep Neural Generative Models

Deep Belief Networks



- The top two layers are a Restricted Boltzmann Machine
- A RBM has the joint distribution:

$$P(\mathbf{h}^{l+1}, \mathbf{h}^{l}) \propto \exp(\mathbf{b}'\mathbf{h}^{l-1} + \mathbf{c}'\mathbf{h}^{l} + \mathbf{h}^{l}W\mathbf{h}^{l-1})$$

• We will return to RBMs and training procedures in a while, but first we look at the mathematical machinery that will make our task easier

< 行 →

Energy Based Models

- Energy-Based Models assign a scalar energy with *every configuration* of variables under consideration
- Learning: Change the energy function so that its final shape has some desirable properties
- We can define a probability distribution through an energy:

$$P(\mathbf{x}) = \frac{\exp^{-(\mathsf{Energy}(\mathbf{x}))}}{Z}$$

• Energies are in the log-probability domain:

$$\mathsf{Energy}(\mathbf{x}) = \log \frac{1}{(ZP(\mathbf{x}))}$$

< A >

Energy Based Models

$$P(\mathbf{x}) = \frac{\exp^{-(\mathsf{Energy}(\mathbf{x}))}}{Z}$$

• Z is a normalizing factor called the Partition Function

$$Z = \sum_{\mathbf{x}} \exp(-\mathsf{Energy}(\mathbf{x}))$$

< 行 →

CMSC 35246

• How do we specify the energy function?

Product of Experts Formulation

• In this formulation, the energy function is:

$$\mathsf{Energy}(\mathbf{x}) = \sum_i f_i(\mathbf{x})$$

• Therefore:
$$P(\mathbf{x}) = \frac{\exp^{-(\sum_i f_i(\mathbf{x}))}}{Z}$$

• We have the product of experts:

$$P(\mathbf{x}) \propto \prod_{i} P_i(\mathbf{x}) \propto \prod_{i} \exp^{(-f_i(\mathbf{x}))}$$

< 行 →

Product of Experts Formulation

$$P(\mathbf{x}) \propto \prod_{i} P_i(\mathbf{x}) \propto \prod_{i} \exp^{(-f_i(\mathbf{x}))}$$

- Every expert f_i can be seen as enforcing a constraint on ${f x}$
- If f_i is large $\implies P_i(\mathbf{x})$ is small i.e. the expert thinks \mathbf{x} is implausible (constraint violated)
- If f_i is small $\implies P_i(\mathbf{x})$ is large i.e. the expert thinks \mathbf{x} is plausible (constraint satisfied)

< Al 1

CMSC 35246

• Contrast this with mixture models

Latent Variables

- $\bullet~{\bf x}$ is observed, let's say ${\bf h}$ are hidden factors that explain ${\bf x}$
- The probability then becomes:

$$P(\mathbf{x}, \mathbf{h}) = \frac{\exp^{-(\mathsf{Energy}(\mathbf{x}, \mathbf{h}))}}{Z}$$

• We only care about the marginal:

$$P(\mathbf{x}) = \sum_{\mathbf{h}} \frac{\exp^{-(\mathsf{Energy}(\mathbf{x}, \mathbf{h}))}}{Z}$$

Latent Variables

$$P(\mathbf{x}) = \sum_{\mathbf{h}} \frac{\exp^{-(\mathsf{Energy}(\mathbf{x}, \mathbf{h}))}}{Z}$$

• We introduce another term in analogy from statistical physics: free energy:

$$P(\mathbf{x}) = \frac{\exp^{-(\mathsf{FreeEnergy}}(\mathbf{x}))}{Z}$$

• Free Energy is just a marginalization of energies in the log-domain:

$$\mathsf{FreeEnergy}(\mathbf{x}) = -\log \sum_{\mathbf{h}} \exp^{-(\mathsf{Energy}(\mathbf{x}, \mathbf{h}))}$$

< A >

Latent Variables

$$P(\mathbf{x}) = \frac{\exp^{-(\mathsf{FreeEnergy}}(\mathbf{x}))}{Z}$$

• Likewise, the partition function:

$$Z = \sum_{\mathbf{x}} \exp^{-\mathsf{FreeEnergy}(\mathbf{x})}$$

• We have an expression for $P(\mathbf{x})$ (and hence for the data log-likelihood). Let us see how the gradient looks like

$$P(\mathbf{x}) = \frac{\exp^{-(\mathsf{FreeEnergy}}(\mathbf{x}))}{Z}$$

• The gradient is simply working from the above:

$$\begin{split} \frac{\partial \log P(\mathbf{x})}{\partial \theta} &= -\frac{\partial \mathsf{FreeEnergy}(\mathbf{x})}{\partial \theta} \\ &+ \frac{1}{Z} \sum_{\tilde{\mathbf{x}}} \exp^{-(\mathsf{FreeEnergy}(\tilde{\mathbf{x}}))} \frac{\partial \mathsf{FreeEnergy}(\tilde{\mathbf{x}})}{\partial \theta} \end{split}$$

• Note that
$$P(\tilde{\mathbf{x}}) = \exp^{-(\mathsf{FreeEnergy}(\tilde{\mathbf{x}}))}$$

< 17 >

• The expected log-likelihood gradient over the training set has the following form:

$$\mathbb{E}_{\tilde{P}}\left[\frac{\partial \log P(\mathbf{x})}{\partial \theta}\right] = \mathbb{E}_{\tilde{P}}\left[\frac{\partial \mathsf{FreeEnergy}(\mathbf{x})}{\partial \theta}\right] + \mathbb{E}_{P}\left[\frac{\partial \mathsf{FreeEnergy}(\mathbf{x})}{\partial \theta}\right]$$

$$\mathbb{E}_{\tilde{P}}\left[\frac{\partial \log P(\mathbf{x})}{\partial \theta}\right] = \mathbb{E}_{\tilde{P}}\left[\frac{\partial \mathsf{FreeEnergy}(\mathbf{x})}{\partial \theta}\right] + \mathbb{E}_{P}\left[\frac{\partial \mathsf{FreeEnergy}(\mathbf{x})}{\partial \theta}\right]$$

- $\bullet~\tilde{P}$ is the empirical training distribution
- Easy to compute!

$$\mathbb{E}_{\tilde{P}}\left[\frac{\partial \log P(\mathbf{x})}{\partial \theta}\right] = \mathbb{E}_{\tilde{P}}\left[\frac{\partial \mathsf{FreeEnergy}(\mathbf{x})}{\partial \theta}\right] + \mathbb{E}_{P}\left[\frac{\partial \mathsf{FreeEnergy}(\mathbf{x})}{\partial \theta}\right]$$

- *P* is the model distribution (exponentially many configurations!)
- Usually very hard to compute!
- Resort to Markov Chain Monte Carlo to get a stochastic estimator of the gradient

A Special Case

• Suppose the energy has the following form:

$$\mathsf{Energy}(\mathbf{x},\mathbf{h}) = -eta(\mathbf{x}) + \sum_i \gamma_i(\mathbf{x},\mathbf{h}_i)$$

- The free energy, and numerator of log likelihood can be computed tractably!
- What is $P(\mathbf{x})$?
- What is the FreeEnergy(**x**)?

A Special Case

• The likelihood term:

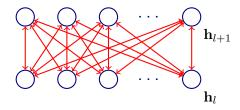
$$P(\mathbf{x}) = \frac{\exp^{\beta(\mathbf{x})}}{Z} \prod_{i} \sum_{\mathbf{h}_{i}} \exp^{-\gamma_{i}(\mathbf{x},\mathbf{h}_{i})}$$

• The Free Energy term:

$$\begin{aligned} \mathsf{FreeEnergy}(\mathbf{x}) &= -\log P(\mathbf{x}) - \log Z \\ &= -\beta - \sum_{i} \log \sum_{\mathbf{h}_{i}} \exp^{-\gamma_{i}(\mathbf{x},\mathbf{h}_{i})} \end{aligned}$$

< 17 >

Restricted Boltzmann Machines



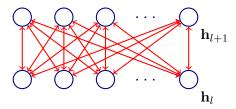
• Recall the form of energy:

$$\mathsf{Energy}(\mathbf{x}, \mathbf{h}) = -\mathbf{b}^T \mathbf{x} - \mathbf{c}^T \mathbf{h} - \mathbf{h}^T W \mathbf{x}$$

- Takes the earlier nice form with $\beta(\mathbf{x}) = \mathbf{b}^T \mathbf{x}$ and $\gamma_i(\mathbf{x}, \mathbf{h_i}) = \mathbf{h}_i(\mathbf{c}_i + W_i \mathbf{x})$
- Originally proposed by Smolensky (1987) who called them *Harmoniums* as a special case of Boltzmann Machines

< 行 →

Restricted Boltzmann Machines



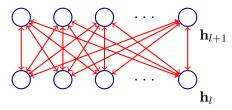
• As seen before, the Free Energy can be computed efficiently: $FreeEnergy(\mathbf{x}) = -\mathbf{b}^T \mathbf{x} - \sum_i \log \sum_{\mathbf{h}_i} \exp^{\mathbf{h}_i(\mathbf{c}_i + W_i \mathbf{x})}$

• The conditional probability:

$$P(\mathbf{h}|\mathbf{x}) = \frac{\exp\left(\mathbf{b}^{T}\mathbf{x} + \mathbf{c}^{T}\mathbf{h} + \mathbf{h}^{T}W\mathbf{x}\right)}{\sum_{\tilde{\mathbf{h}}} \exp\left(\mathbf{b}^{T}\mathbf{x} + \mathbf{c}^{T}\tilde{\mathbf{h}} + \tilde{\mathbf{h}}^{T}W\mathbf{x}\right)} = \prod_{i} P(\mathbf{h}_{i}|\mathbf{x})$$

< 行 →

Restricted Boltzmann Machines



• x and h play symmetric roles:

$$P(\mathbf{x}|\mathbf{h}) = \prod_{i} P(\mathbf{x}_{i}|\mathbf{h})$$

• The common transfer (for the binary case):

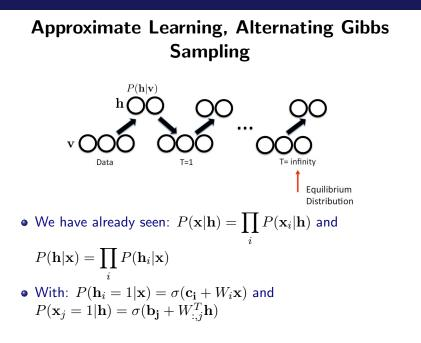
$$P(\mathbf{h}_i = 1 | \mathbf{x}) = \sigma(\mathbf{c_i} + W_i \mathbf{x})$$

$$P(\mathbf{x}_j = 1 | \mathbf{h}) = \sigma(\mathbf{b}_j + W_{:,j}^T \mathbf{h})$$

Approximate Learning and Gibbs Sampling

$$\mathbb{E}_{\tilde{P}}\left[\frac{\partial \log P(\mathbf{x})}{\partial \theta}\right] = \mathbb{E}_{\tilde{P}}\left[\frac{\partial \mathsf{FreeEnergy}(\mathbf{x})}{\partial \theta}\right] + \mathbb{E}_{P}\left[\frac{\partial \mathsf{FreeEnergy}(\mathbf{x})}{\partial \theta}\right]$$

- We saw the expression for Free Energy for a RBM. But the second term was intractable. How do learn in this case?
- Replace the average over all possible input configurations by samples
- Run Markov Chain Monte Carlo (Gibbs Sampling):
- First sample $\mathbf{x}_1 \sim \tilde{P}(\mathbf{x})$, then $\mathbf{h}_1 \sim P(\mathbf{h}|\mathbf{x}_1)$, then $\mathbf{x}_2 \sim P(\mathbf{x}|\mathbf{h}_1)$, then $\mathbf{h}_2 \sim P(\mathbf{h}|\mathbf{x}_2)$ till \mathbf{x}_{k+1}



< 行 →

Training a RBM: The Contrastive Divergence Algorithm

- Start with a training example on the visible units
- Update all the hidden units in parallel
- Update all the visible units in parallel to obtain a reconstruction
- Update all the hidden units again
- Update model parameters
- Aside: Easy to extend RBM (and contrastive divergence) to the continuous case

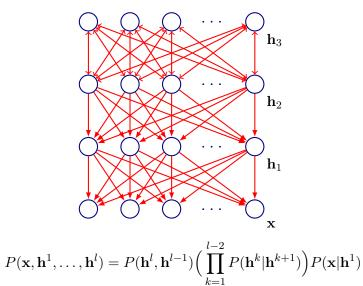
Boltzmann Machines

• A model in which the energy has the form:

 $\mathsf{Energy}(\mathbf{x},\mathbf{h}) = -\mathbf{b}^T\mathbf{x} - \mathbf{c}^T\mathbf{h} - \mathbf{h}^TW\mathbf{x} - \mathbf{x}^TU\mathbf{x} - \mathbf{h}^TV\mathbf{h}$

- Originally proposed by Hinton and Sejnowski (1983)
- Important historically. But very difficult to train (why?)

Back to Deep Belief Networks



Lecture 16 Deep Neural Generative Models

Greedy Layer-wise Training of DBNs

- Reference: G. E. Hinton, S. Osindero and Y-W Teh: A Fast Learning Algorithm for Deep Belief Networks, In Neural Computation, 2006.
- First Step: Construct a RBM with input **x** and a hidden layer **h**, train the RBM
- Stack another layer on top of the RBM to form a new RBM. Fix W^1 , sample from $P(\mathbf{h}^1|\mathbf{x})$, train W^2 as RBM
- Continue till k layers
- Implicitly defines $P(\mathbf{x})$ and $P(\mathbf{h})$ (variational bound justifies layerwise training)
- Can then be discriminatively fine-tuned using backpropagation

< 行 →

Deep Autoencoders (2006)

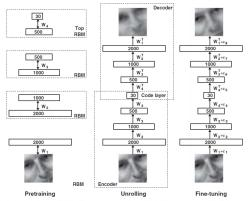


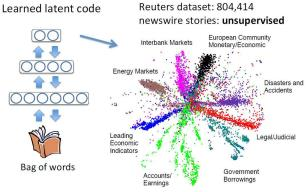
Fig. 1. Pretraining consists of learning a stack of restricted Boltzmann machines (RBMs), each having only one layer of feature detectors. The learned feature activations of one RBM are used as the "data" for training the next RBM in the stack. After the pretraining, the RBMs are "unrolled" to create a deep autoencoder, which is then fine-tuned using backpropagation of error derivatives.

G. E. Hinton, R. R. Salakhutdinov, Reducing the dimensionality of data with neural networks, Science, 2006

From last time: Was hard to train deep networks from scratch in 20061 Lecture 16 Deep Neural Generative Models CMSC 35246

< 17 >

Semantic Hashing



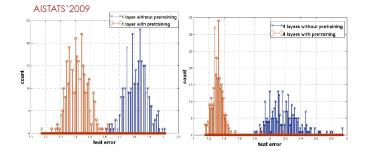
G. Hinton and R. Salakhutdinov, "Semantic Hashing", 2006



Why does Unsupervised Pre-training work?

- Regularization. Feature representations that are good for $P(\boldsymbol{x})$ are good for $P(\boldsymbol{y}|\boldsymbol{x})$
- Optimization: Unsupervised pre-training leads to better regions of the space i.e. better than random initialization


Effect of Unsupervised Pre-training





Lecture 16 Deep Neural Generative Models

Effect of Unsupervised Pre-training





Lecture 16 Deep Neural Generative Models

• Important topics we didn't talk about in detail/at all:

- Joint unsupervised training of all layers (Wake-Sleep algorithm)
- Deep Boltzmann Machines
- Variational bounds justifying greedy layerwise training
- Conditional RBMs, Multimodal RBMs, Temporal RBMs etc

Next Time

- Some Applications of methods we just considered
- Generative Adversarial Networks